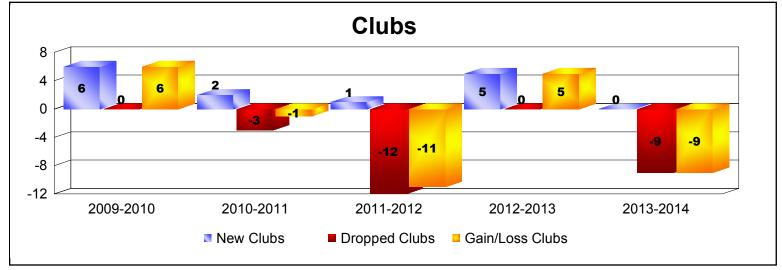
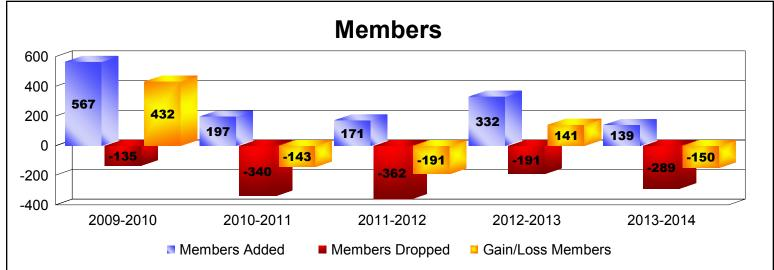
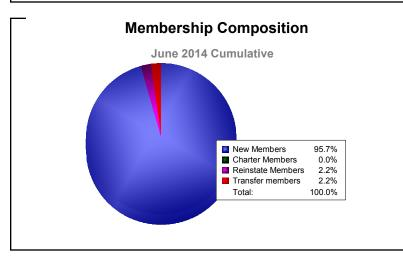
District LA 6

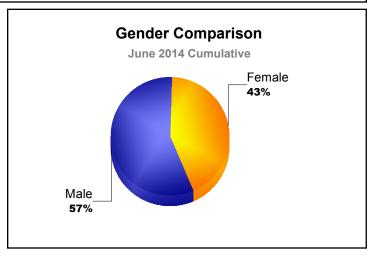
As of June 2014 Cumulative

Year	New Clubs	Dropped Clubs	Gain/ Loss Clubs	New Members	Charter Members	Reinstate Members	Transfer Members	Total Member Added	Total Members Dropped	Gain/ Loss Members
2009-2010	6	0	6	381	160	25	1	567	-135	432
2010-2011	2	-3	-1	131	48	17	1	197	-340	-143
2011-2012	1	-12	-11	106	37	27	1	171	-362	-191
2012-2013	5	0	5	174	114	41	3	332	-191	141
2013-2014	0	-9	-9	133	0	3	3	139	-289	-150
Average	3	-5	-2	185	72	23	2	281	-263	18









MBR0065 Page 1 of 1 9/2/2014 12:29:12PM